

Quality and Efficiency: Applying Success in the Medicare Shared Savings Program to Drive Healthcare Savings for Employers

Lehigh Valley Business Coalition on Health January 16, 2024





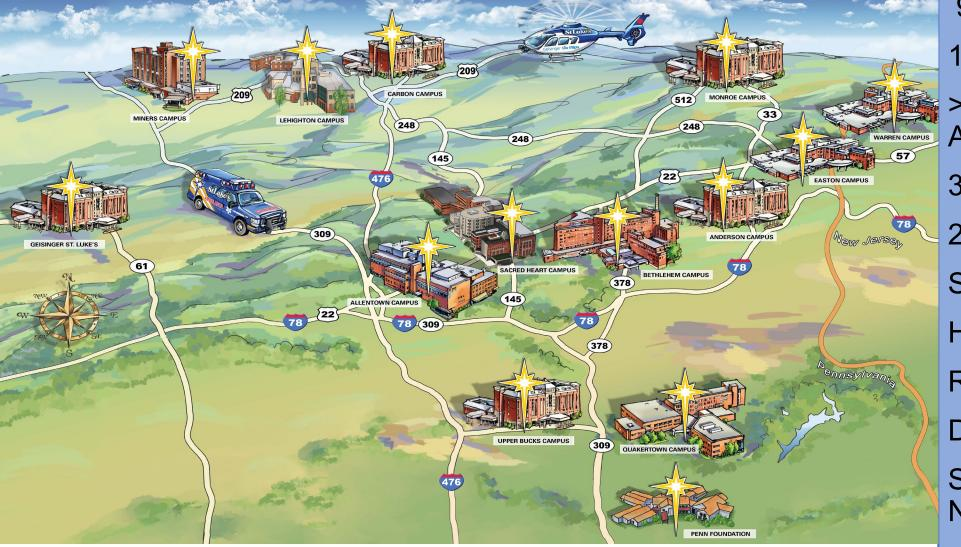
Christina Lewis MPH RN Executive Director

Linda Gately VP Quality, Performance and Compliance

Robert Gayner MD FASN VP Value Based Programs

St. Luke's Care Network





9 Counties, PA & NJ **12 Acute Care Hospitals** >1900 Physicians, **Advanced Practitioners** 300+ Outpatient Sites 24 Urgent Care Centers **Surgical Centers** Home Health Care **Retail Pharmacies DME** Supplier **SNF High Performing** Network

St. Luke's Care Network

2

National Quality Recognition

- Fortune/Merative ® (formerly IBM Watson Health™)100 Top Hospitals (2022 2015, 2003,1997)
- Fortune/Merative ® 15 Top Health Systems
- Many organizations have recognized St. Luke's for Excellent Quality, Safety & Service
 - Newsweek- Top 1000 World's Best Hospitals
 - U.S. News & World Report
 - Consumer Report
 - American Heart Association
 - HAP Achievement Awards
 - American College of Thoracic Surgeons
 - Women's Choice Awards
 - Leapfrog
 - CMS 5 Star Rating
 - National Cancer Institute
 - HIMSS Stage 7 (highest stage)
 - NJHA Excellence in Quality Achievement Award





transforming healthcare through IT

St. Luke's Care Network

Quality • Efficiency • Experience

Medicare Shared Savings Program



Total Cost of Care

Achieving better health for the community

Medicare Shared Savings Program Saves Medicare More Than \$1.8 Billion in 2022 and Continues to Deliver Highquality Care

Aug 24, 2023 | Medicare Parts A & B



Press release

The Centers for Medicare & Medicaid Services (CMS) announced today that the Medicare Shared Savings Program saved money for Medicare while continuing to support high-quality care. Specifically, the program saved Medicare \$1.8 billion in 2022 compared to spending targets for the year. This marks the sixth consecutive year the program has generated overall savings and high-quality performance results. This represents the second-highest annual savings accrued for Medicare since the program's inception more than ten years ago.





Average of 43,000 Medicare beneficiaries



St. Luke's Care Network

Quality • Efficiency • Experience









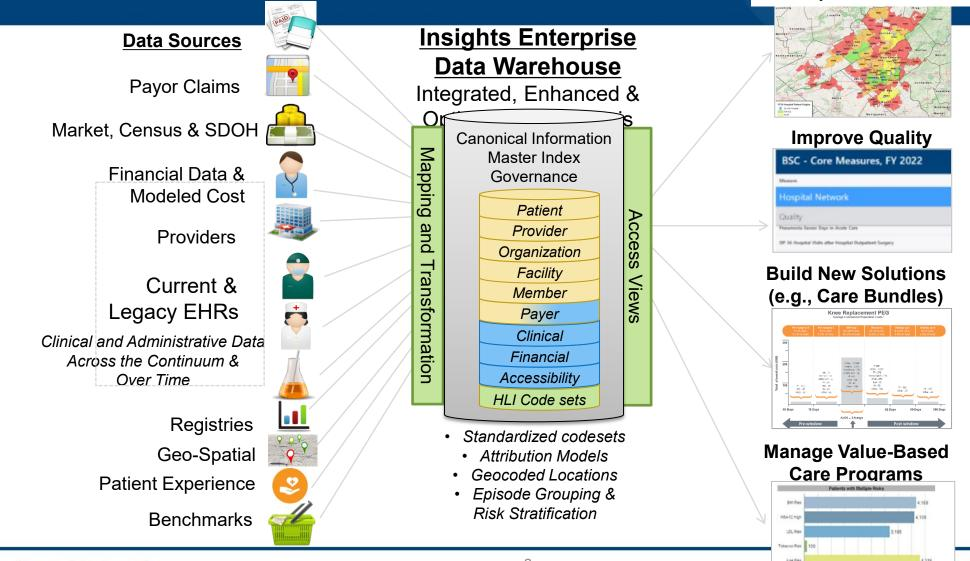


Optimizing availability for Physicians and Advanced Practitioners

- Redesigning patient/practice communication pathways
- Improving accessibility to address scheduling and clinical triage needs

Leveraging Data for Strategic Value





St. Luke's Care Network

8

ciency • Experience

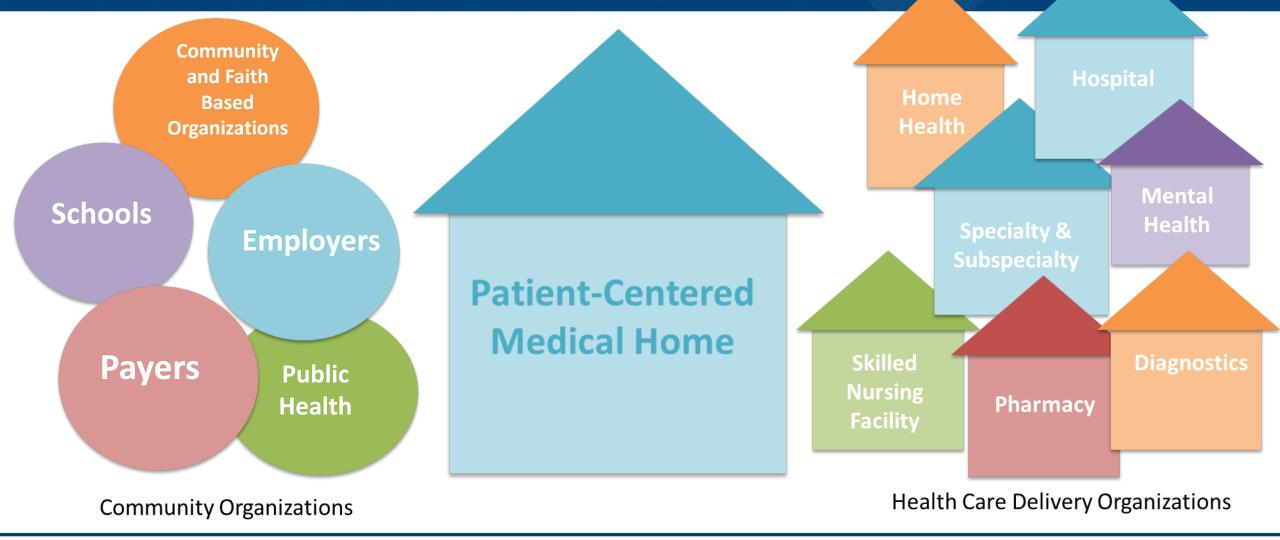
Improve Access







Patient Centered Medical Home Image: of Our Medical Neighborhood



St. Luke's Care Network

Our Approach



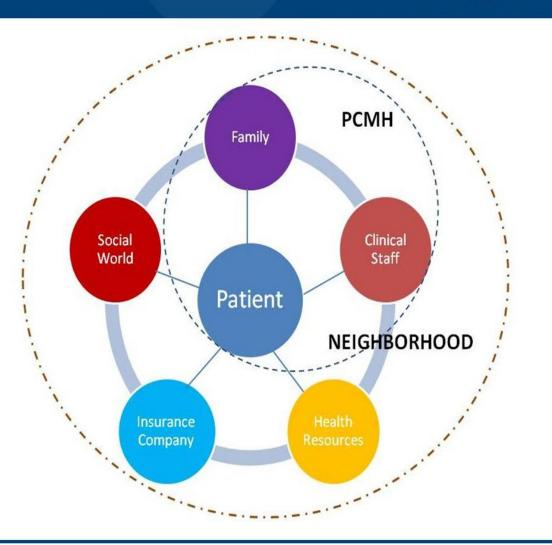
Our Approach: Identify and Manage High-risk, High-Need populations

- Risk stratification and diligent monitoring for all patients
- Track care plans and medication adherence
- Proactive outreach from care team with collaboration among specialists and primary care
- Patient engagement and activation



Our Approach: Diverse, Empowered Care Teams

- Care coordinators
- Patient navigators
- Community Health Workers
- Health coaches
- Peer support
- Care managers
- Integrated behavioral health/Mental health in Primary Care
- Community supports and social workers
- Pharmacists
- Patients, families & caregivers



Our Approach: Care is documented and shared electronically





- Shared with patients through electronic records, portals, mobile apps, email
 - Includes patient-generated data
- Shared across providers and institutions through health information exchanges
- Shared across public and private payers

Our Approach: Improved Access to Care and Patient Experience





- 24/7 access to care team
- Alternatives to traditional face-toface visits, including telemedicine, e-consults
- St. Luke's MyChart
- Access to electronic health records and patient portals

Our Approach: Patients, Families & Caregiver Included in the Care Team

- Consider experience of care from the patient's perspective
- Patients with multiple chronic conditions (and/or their caregivers) often in best position to advise care team on challenges/opportunities to improve care
- Through their feedback, patients can energize and encourage team to provide better care



Our Approach Results





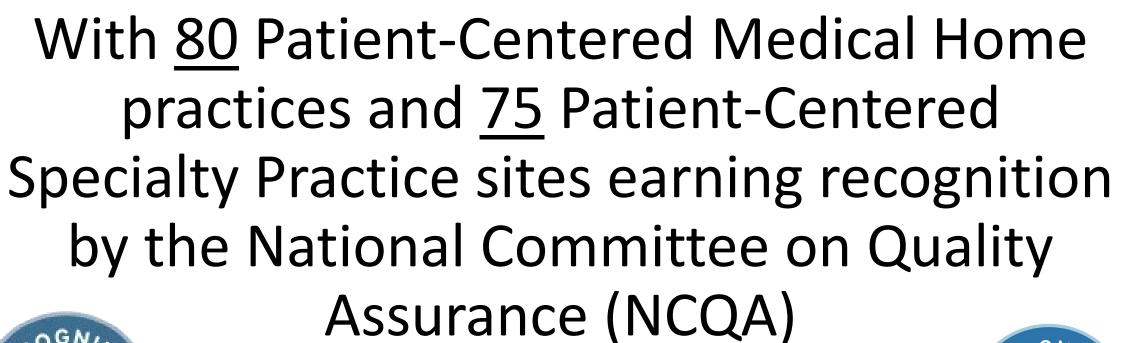
Improved Patient Engagement

- 82% of Patients have an active My Chart Account
- Ability for patients to self schedule appointments
- Send and receive electronic messages to/ from Providers
- Access to medical chart including test results
- Self-refer to Community Resources
- Obtain medical education materials
- Save patients time by allowing them to preregister, update information prior to visit

Increased Preventive Services

- Over 450,000 Preventive Visits performed annually
- Outreach made by care team to patients who are overdue for services
- Control of Diabetic patient's blood sugar (A1c) improved by 18%
- Eye examination for diabetic patients increased by 19%
- 11% increase in Breast Cancer screening
- 23% increase in Colorectal Cancer screening
- 51% increase in Osteoporosis screening

One the largest networks receiving recognition <u>Nationwide</u>





PATIENT-CENTERED SPECIALTY PRACTICE

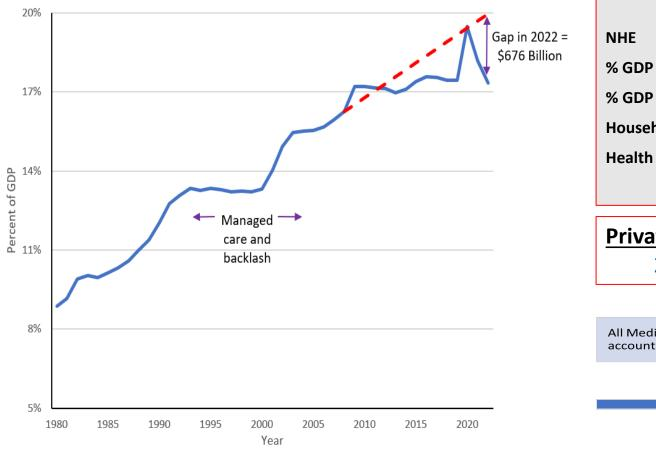
St. Luke's Care Network







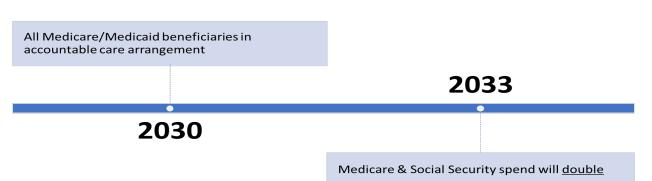




	<u>2022</u>	<u>2021</u>
NHE	4.5 T	4.3 T
% GDP = Healthcare	17.3	18.3
% GDP Increase	9.2%	10.7%
Household HE Increase	6.9%	6.8%
Health Spend by Private Business	6.0%	7.6%

Private Health Insurance Spending

29% of Total Healthcare Expenditure



St. Luke's Care Network

Quality • Efficiency • Experience

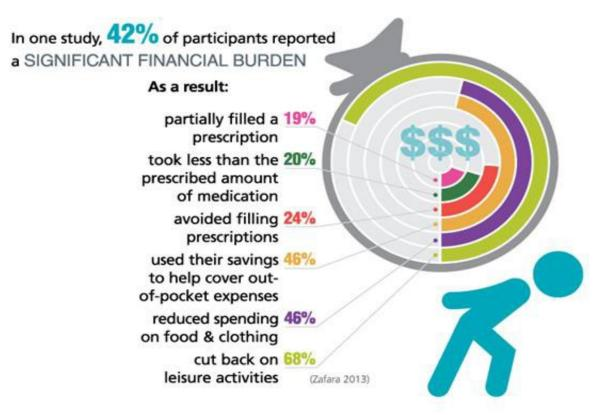


The U.S. Has the Lowest Life Expectancy Among Large, Wealthy Countries While Far Outspending Them on Health Care

Life expectancy (2021) and per capita healthcare spending (2021 or nearest year)

Country	Life expectancy	Health spending, per capita	
United States	76.1	\$12,318	
쁆 🛛 United Kingdom	80.8	\$5,387	
Germany	80.9	\$7,383	
= Austria	81.3	\$6,693	
Netherlands	81.5	\$6,190	
💶 Belgium	81.9	\$5,274	
Comparable Country Average	82.4	\$6,003	
France	82.5	\$5,468	
🔚 Sweden	83.2	\$6,262	
🐸 Australia	83.4	\$5,627	
Switzerland	84.0	\$7,179	
• Japan	84.5	\$4,666	
		Peterson-KFF Health System Tracker	

Financial Toxicity: 3rd leading cause of death



MONEYWATCH

Nearly 40% of Americans skipped medical care in 2022 because of cost concerns, poll finds

KFF: Americans' Challenges with Health Care Costs

About half of U.S. adults say they have difficulty affording health care costs

We All Need to Demand Value for Health Care Consumers

Focused on Value



Traditional

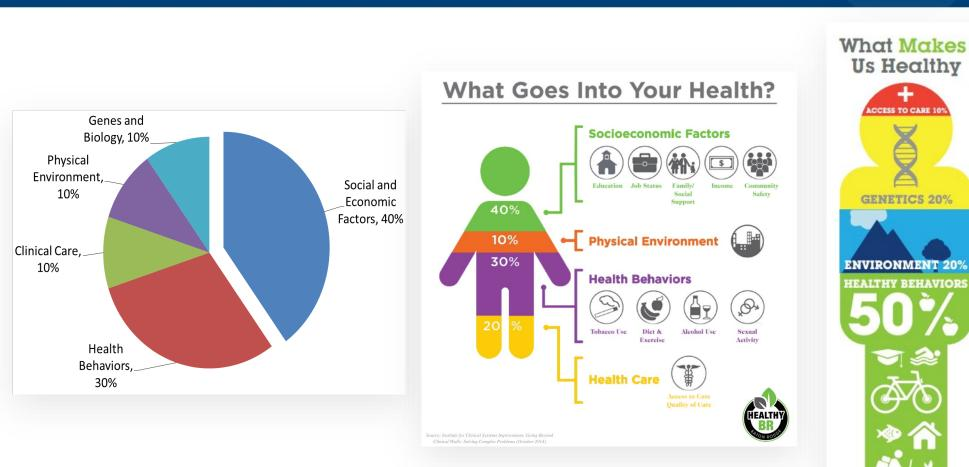
Individual Volume based Reactive / Episodic/ Sick care Not coordinated / No team leader Inadequate data Reimbursement not tied to quality

Value

Population Outcomes based Proactive Coordinated care team

Enhanced data and analytics

Quality threshold for reimbursement



What We Spend On Being Healthy



Quality • Efficiency • Experience

OTHER 8%

St. Luke's Care Network

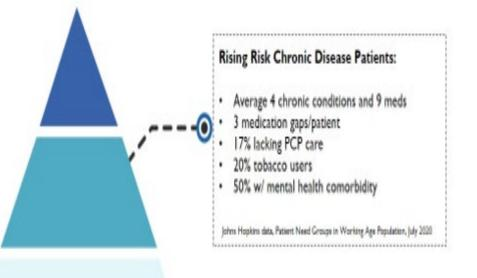
What Makes Up Health? Where Do We Spend?

"Cost Bloomers" – Rising Risk



HIGHEST COST PATIENTS

- I. Healthy One time event
- II. Chronic End Stage
- III. Chronic Cost Bloomer



Predicting patient "cost blooms"......Tamang S. BMJ Open 2017;7:e011580





Elective Surgery—Prevention of Complications

Chronic Disease – Kidney Disease

Avoiding Rehospitalizations – Keeping patients home

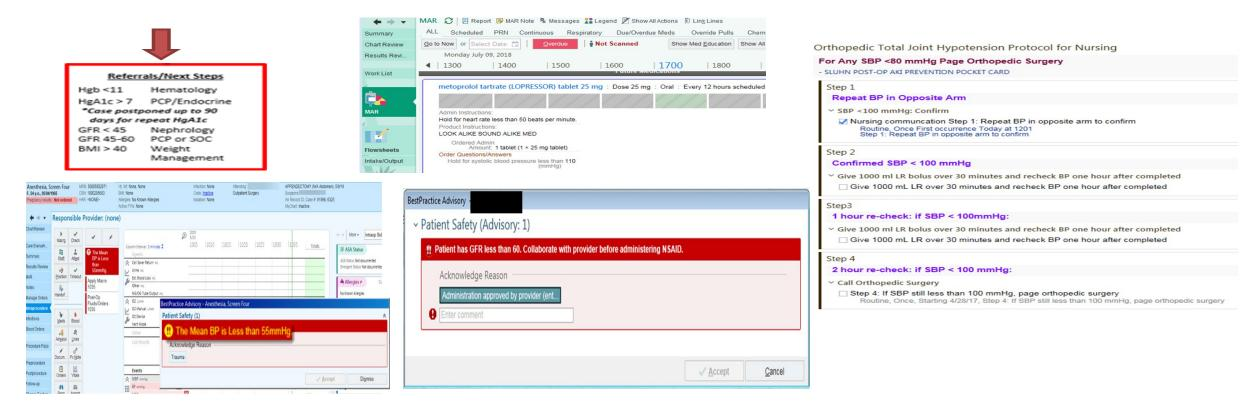
Behavioral Health Services

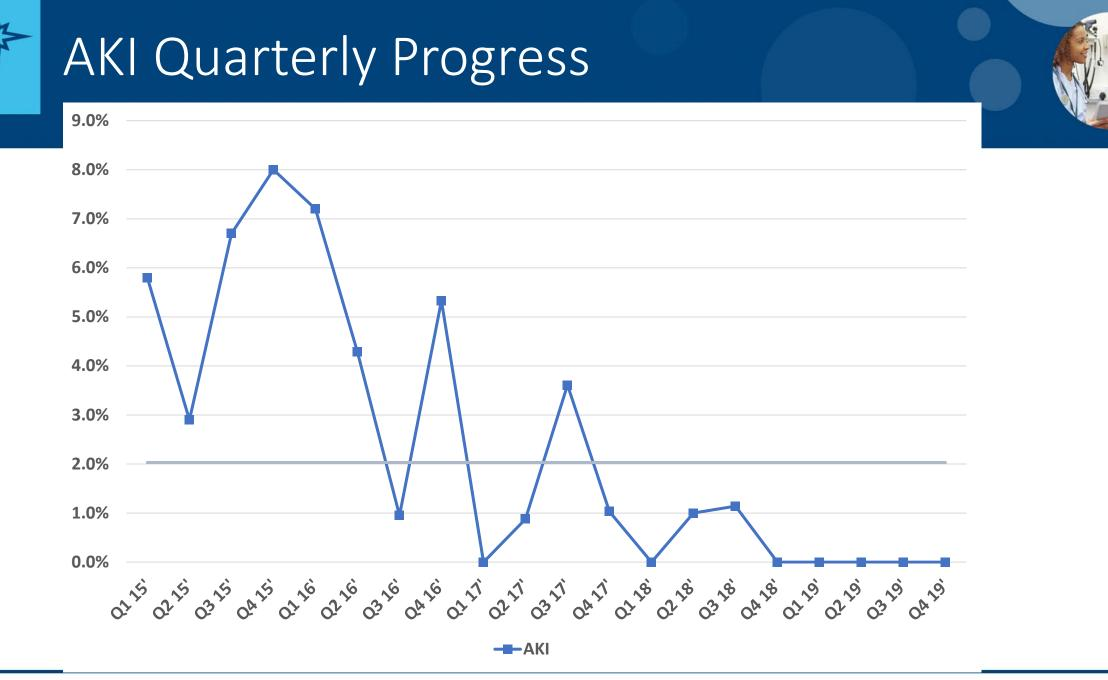
Orthopedic Elective Surgery Acute Kidney Injury

- Surgical patients = Potential "cost bloomers"
- Elective Orthopedic Acute Kidney Injury (AKI) rate = 15%
- AKI significantly increases short term and long term complications as well as cost
- St. Luke's AKI rate pre-intervention = 9%
 - National Top Decile = 2% (lower is better)

Standardized Approach

- Surgical Optimization Clinic
- · Coordinated management Preoperative/Intraoperative and Postoperative care





St. Luke's Care Network

Chronic Kidney Disease



> 37 million U.S. adults have CKD

• 1 in 7 prevalence

Silent Killer

• 90% of people living with CKD are unaware that they have CKD

High Cost

• CKD significantly increases cost of healthcare



Average Annual Cost Per CKD Medicare Beneficiary (>65) \$107,339 * Cost [€]/year 80 000 60 000 ٠ 40 000 \$46,128 20 000 \$27,433 \$20,965 Ó 0 Ô \$14,493 Peritoneal Dialysis CKD 4 or 5 Haemodialysis \$8,091 No CKD CKD Stage 2 CKD Stage 3a CKD Stage 3b CKD Stages 4 - 5 ESKD

"All-Cause Costs Increase Exponentially with Increased Chronic Kidney Disease Stage," American Journal of Managed Care, June 2017.

*Includes dialysis costs, based on Strive internal analysis.

St. Luke's Care Network

Fluids
 Drugs

Outpatient care
 Inpatient care
 Median total cost

Mean cost in comparators

Transplanted



Focused Care on Chronic Disease = Results

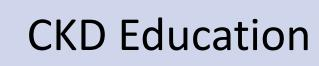


Utilization

ER – decreased 17%
Admissions – decreased 24%
Re-admissions – decreased 22%
Advanced Care Planning directives -

increased 750%





#1 nationally for % of CKD patients educated

Leveraging Technology to Impact Care

- Virtual Remote Monitoring Center
 - Staffed 24/7 with RN
 - Support network hospital and home monitoring programs
 - ✓ Maternal Fetal Monitoring high risk post-partum patients at home
- Enterprise Virtual Visit Platform for Individual and Group Visits
 - Transition of Care Chronic Care
 - Acute/Urgent Care
 - Specialty Follow Up
 - Care Navigation
 - Smoking Cessation
 - Diabetic Education
- Digital Education Platform
 - Care pathways that will deploy education at the appropriately timed intervals during a patient journey



The NEW ENGLAND JOURNAL of MEDICINE

Treatment for Mild Chronic Hypertension during

Pregnancy

Alan T. Tita, M.D., Ph.D., eff M. Szychowski, Ph.D., Kim Boggess, .D.,
Lorraine Dugoff, M.D., Baha Sibai, M.D., Kirsten Lawrence, M.D., Brenna L. Hughes, M.D., Joseph Bell, M.D., Kjersti Aagaard, M.D., Ph.D., Rodney K. Edwards, M.D., Kelly Gibson, M.D., David M. Haas, M.D.,
For the Chronic Hypertension and Pregnancy (CHAP) Trial Consortium.





Goal: Reduce 30-day readmission

Advanced Practitioner



Multidisciplinary team approach Primary and Specialty Providers, Care Managers, Home Care



Address social determinants

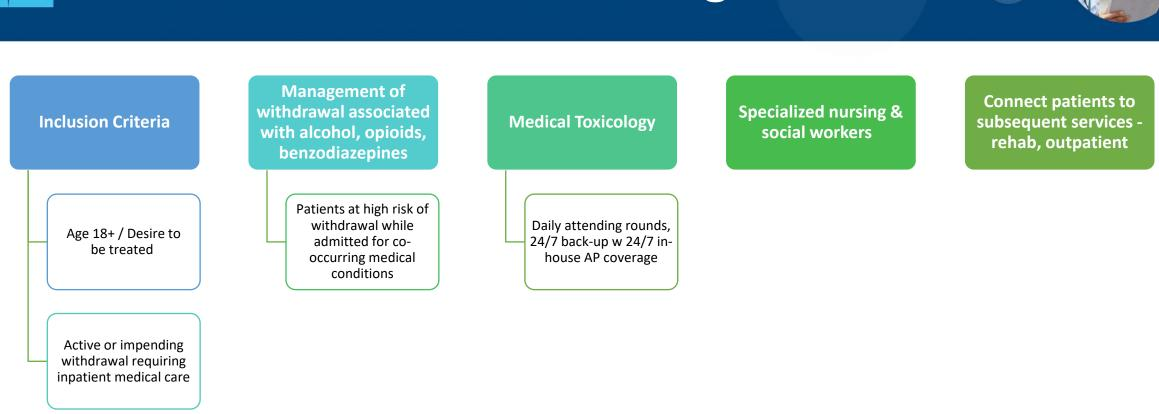


Identify high risk patients

Heal At Home 30-day Readmission Reduced by 26%



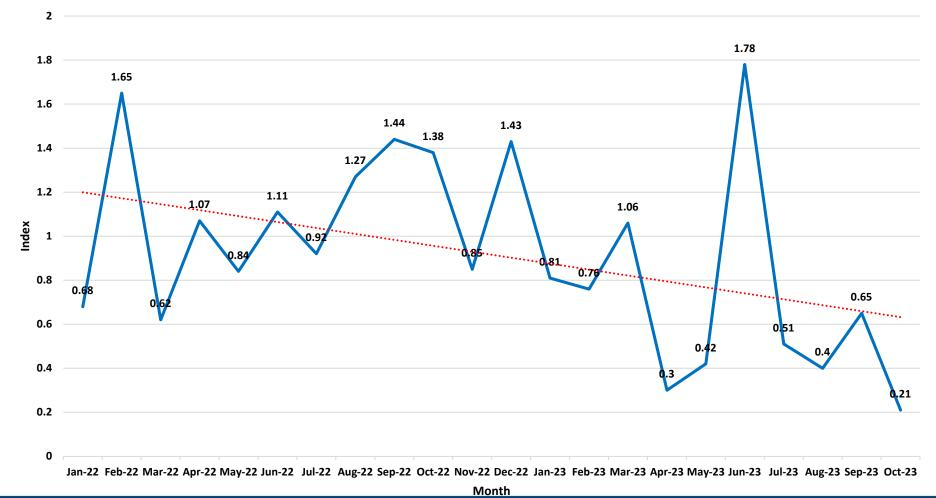
- Weekly virtual AP visits
- Medication reconciliation
- Manage chronic and acute conditions
- Psychosocial and cognitive assessment
- Patient and caregiver education
- Multidisciplinary weekly clinical meetings



Medical Withdrawal Management Unit



Medical Withdrawal Readmissions



Access to Behavioral Health

St. Luke's Lehighton

- Inpatient Unit Adult / Older Adult
- Acute Partial Hospital/Adult
- Outpatient Psychiatry
- Walk In Center

St. Luke's Sacred Heart

- Adult Inpatient Unit
- Older Adult Inpatient Unit
- Extended Acute Care
- Acute Partial Hospital/Adult and Adolescent
- Outpatient Psychiatry
- Substance Use Disorder Recovery
- TMS
- ECT



St. Luke's Care Network

Network Crisis Intervention located within Emergency Rooms Psychiatric Consultation Services offered 24/7 Inpatient Unit ✓ Older adult ✓ Adult ✓ Adolescent Acute Partial Hospital Walk-in center Extended acute care Substance use Detox **Recovery Center** Community based services **ER** Crisis Intervention 24/7 consultation

Children's services

Moravian University

SLPA Outpatient

Center Valley

Phillipsburg, NJ

Allentown

Bethlehem

St. Luke's Psychiatric

Associates

Integrated Behavioral Health

- St. Luke's Penn Foundation
- Recovery Center
- Assertive Community
- Outpatient Psychiatry
- Outpatient SUD
- Children's Services
- Psychiatric Rehabilitation
- Community-based

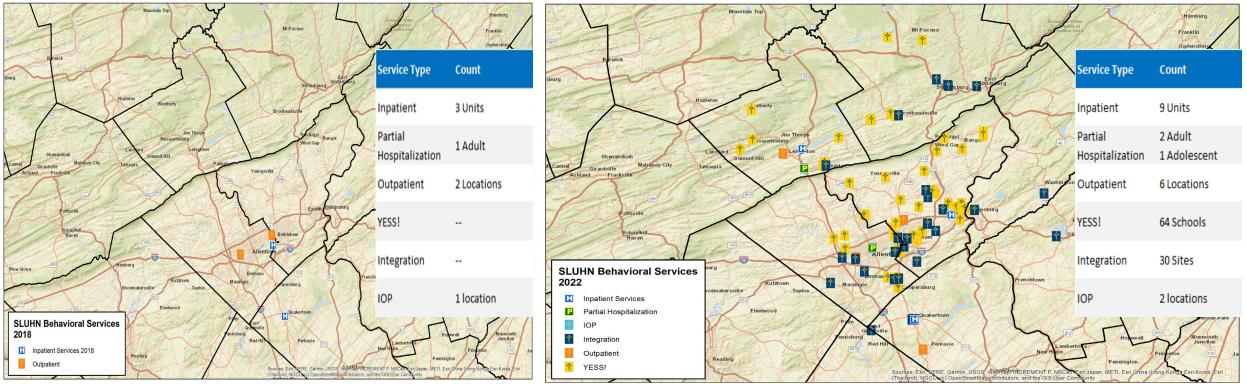
 - Peer
 - Case Management
 - Navigation
 - COE/MES

Quality • Efficiency • Experience

YESS!

Behavioral Service Locations- 2018





Ψ Beds – 56
Detox Beds - 0Ψ Beds - 199
Detox Beds-55• Psychiatric Residency
• Rural ResidencyTherapy Anywhere
VA

St. Luke's Care Network





The care you trust. Now more than ever.

St. Luke's Care Network

Quality · Efficiency · Experience