The Dental Landscape



Sponsored by: UNITED CONCORDIA® DENTAL



www.LVBCH.com

Welcome Remarks & Introduction

Carl Seitz, LVBCH President





Dental Landscape

Dr. Quinn Dufurrena, CDO April 3, 2019



Protecting More Than Just Your Smile®

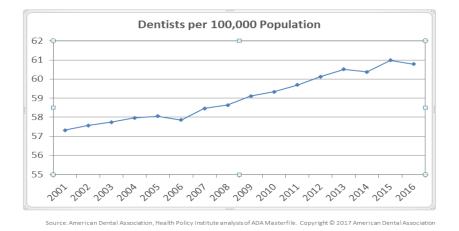




Macro Economic Supply of Dentists and Dental Services

- Net 9 new Dental Schools since 1997
 - Since 2005, ~1,400 annual DDS increase
- Dentists and Hygienists/100,000 population is up 5.2% since 2001
 - Schools are increasing class size due, in part, to lack of public funding
 - # grads growing at ~ twice rate of population
- 34% DDS grads have debt levels above \$300K (~ \$4,000/mo. student debt payment)

More Dental Graduates



Source: American Dental Association, Chicago; American Dental Education Association, Washington.



Supply of Dental Services

- Dentist retirement age is increasing practicing longer
 - Phased out retirements, partial practice
- Capacity (open chair time)
 - Studies show dentists working at ~70% capacity
- Productivity (# patients or # services)
 - Less Intensive services are quicker to perform
 - More efficient delivery models

Conclusion: There appears to be increasing supply of dentists and dental support staff resulting in continued "excess" capacity within the delivery system for dental services.



Changing Demand and Mix of Services

- Generations with:
 - Fewer intensive services (lower business/profit margins)
 - Fluoride and disease prevention
- Overall more claims for Diagnostic and Preventive; less Restorative
 - 75-80% are diagnostic and preventive
- Technology
 - Better/longer lasting materials
 - Remote supervision possibilities in hub and spoke delivery systems

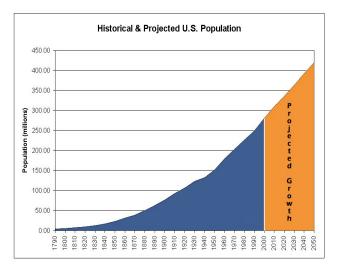






Other Factors in Demand for Dental Services

- Population is increasing, but...
 - Most growth in low income groups without dental benefit coverage
 - ACA grew children benefits primarily -Medicaid



Conclusion: Less dental disease on a stable patient base. Absent a significant growth in public financing and benefit coverage for new groups, demand looks to be steady or probably lower in the future. Financially, dental offices need all the patients they can get.

UNITED CONCORDIA® DENTAL Protecting More Than Just Your Smile®

Changing Industry Dynamic: Dental Service Organization Growth is Expected to Continue

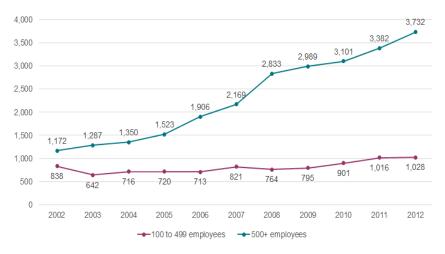
- Standardized Efficiencies
- Economies of Scale
- Financial Resources



"The trend toward larger, consolidated multi-site practices is expected to continue, driven by changes in practice patterns of new dentists, a drive for efficiency, and increased competition for patients."

– Marko Vujicic, PhD

TOTAL NUMBER OF ESTABLISHMENTS BY DENTAL FIRM SIZE CATEGORY



²⁰¹⁵ American Dental Association

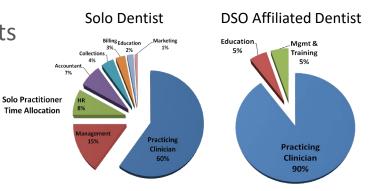
Source: Marko Vujicic, PhD, et. al, A Profession in Transition, JADA (August 2013)



Attractiveness of a DSO for a Dentist?

- Peer to Peer Collegiality; internal referrals and continuing education
- Millennials want Collaboration not isolated solo practice
- Compensation may be equal or higher
- Work Life Balance often employee relationship
 - Graduates are nearly 50% female now
- May help with dental school Debt Payments
- Equity Opportunities
- Less Administrative Burden
- Benefits and further Graduate Education
- Less Risk and Capital Costs





Gaming the System



The Effect of Fraud

Dental Expenditures:

- Total over \$113.5 Billion
- Fraud accounts for 3%-10% of expenditures

Estimated Dollars Lost to Fraud:

• Dental Fraud = \$3 - \$10 Billion

Source: Blue Cross Blue Shield – Michigan 2016





Types of Dental Fraud

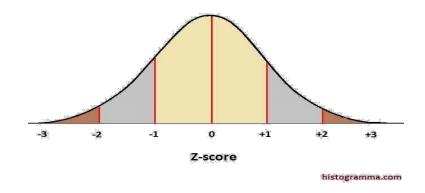
- Overtreatment
- Service Not Rendered
- Misreporting
- Unbundling
- Identity Theft
- Benefit Manipulation
- Duplicate Billings





Profiling in Dental

Identification of Behaviors Outside the Norm



- Standard ratios are the foundation of profiling
- Statistical deviation
- Higher than average utilization
- Higher than average fees

Research



Oral Health Connection?

- Association ≠ Causation
- Link Direct?

Indirect?

Coincidence?

• Behavioral = Physiological

(Flossing, smoking, exercise...)

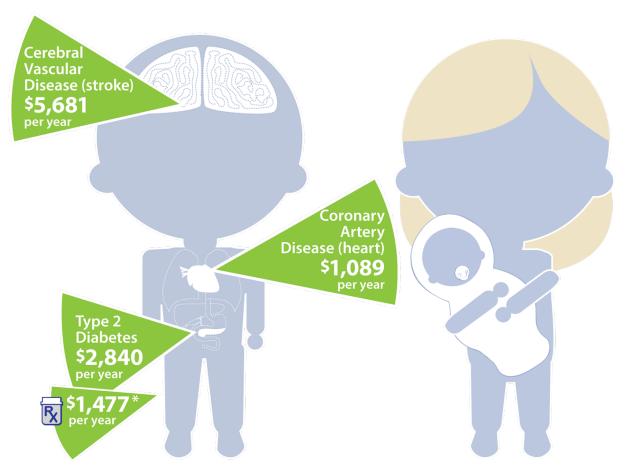


Example: Periodontitis + Pneumonia

- Bacteria Blood Vessels Inflammation
- Oral Pathogens directly aspirated into lungs
- Salivary enzymes (associated with periodontitis) modify respiratory tract
- Large variety of cytokines alter respiratory epithelium
- Bodies immune response → inflammation
- No connection 3rd factor risk for both
- Keep Teeth = Reason Enough



Chronic Disease Savings



\$2,433 on costs associated with the mother's medical treatment prior to delivery

Medical Dental Research Studies

Carrier, Year	Condition	Annual Medical Savings	Other Results	Carrier, Year	Condition	Annual Medical Savings	Other Results
Aetna, 2006	Diabetes, CAD, & CVD (Stroke)	12% reduction		Cigna, 2009	CVD (Stroke)	\$10,142	
Cigna, 2009	Diabetes	\$1,418		Cigna, 2013	CVD (Stroke)	\$2,831	
Cigna, 2013	Diabetes	\$1,292		UCD, 2012	CVD (Stroke)	\$1,029	
UCD, 2012	Diabetes	\$1,814		UCD, 2014	CVD (Stroke)	\$5,681	21.2% $oldsymbol{ u}$ in inpatient hospital stays
UCD, 2014	Diabetes	\$2,840	39.4% ↓ in inpatient hospital stays	Aetna, 2011	Pregnancy		 25% ↓ preterm birth incidence 34% ↓ low birth weight incidence
UHC, 2013	Diabetes	\$1,750	When comorbid with CAD: \$3,981	UCD, 2012	Pregnancy	\$2,430	
Cigna, 2009	CAD	\$647		UCD, 2014	Pregnancy	\$2,433	
Cigna, 2013	CAD	\$2,183					
UCD, 2012	CAD	\$2,956					
UCD, 2014	CAD	\$1,090	28.6% ↓ in inpatient hospital stays				

Benefit Integration

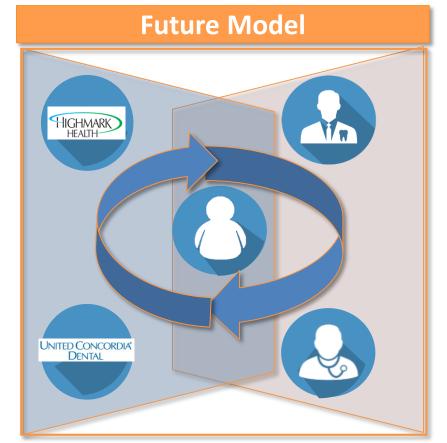


Objectives Medical-Dental Benefit Integration

As demonstrated by multiple marketplace studies, MDI has the ability to improve member health outcomes and reduce medical costs.

Objectives

- Improve overall member health
- Decrease medical cost
- Create differentiated products
- Increase group retention
- Create a 360 degree view of a member's health



UNITED CONCORDIA® DENTAL Protecting More Than Just Your Smile®

Smile for Health[®]– Wellness

100% coverage for periodontal services for members with: diabetes, heart disease, stroke, lupus, oral cancer, organ transplant, rheumatoid arthritis, pregnancy*

Service	Coverage		
Periodontal Maintenance	1 additional per year and all at 100%		
Scaling & Root Planing	100%		
Periodontal Surgery	4 procedures, all at 100%		

Standard on UCD group products 2-150

* Services included along with an additional cleaning during pregnancy as part of our Pregnancy Benefit.



Medicare Advantage

About 50% had 1 or more chronic conditions* impacted by periodontitis but

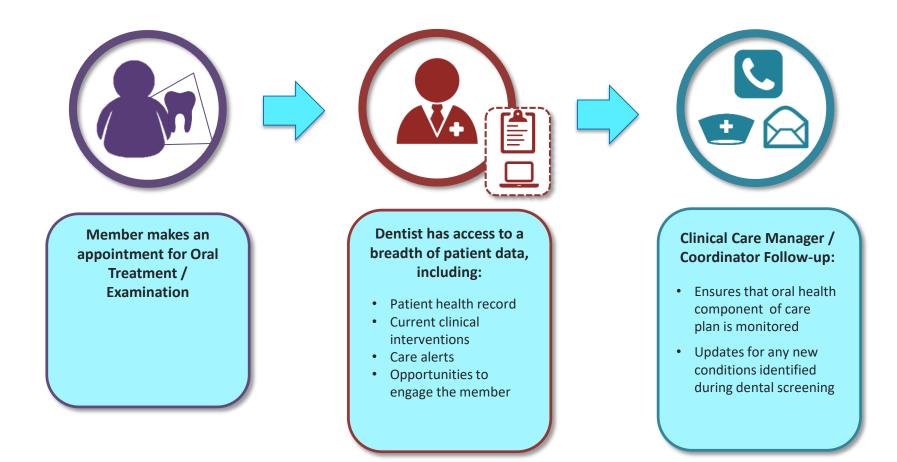
Over <u>70%</u> with benefit <u>did not</u> get an exam!

*diabetes, cardiovascular (heart) disease/congestive heart failure, cerebrovascular disease (stroke), lupus, rheumatoid arthritis, organ transplant, oral cancer, and pregnancy

Physical Integration



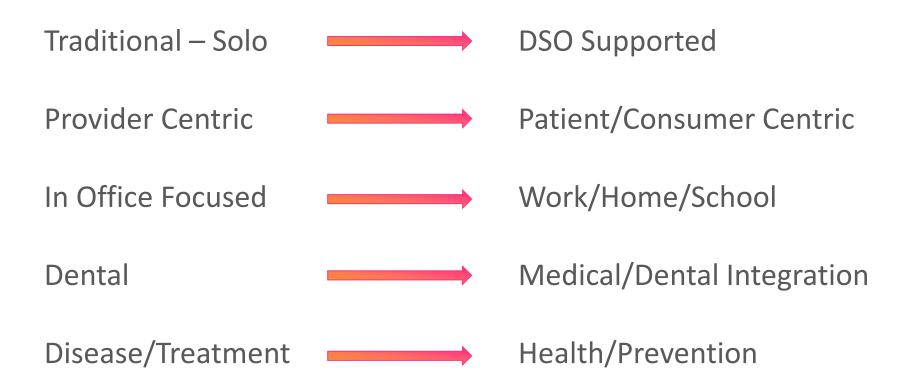
Treatment Pathway







Adaptation - Future





Quinn Dufurrena, DDS, JD Quinn.Dufurrena@ucci.com



Protecting More Than Just Your Smile®

THANK YOU!



